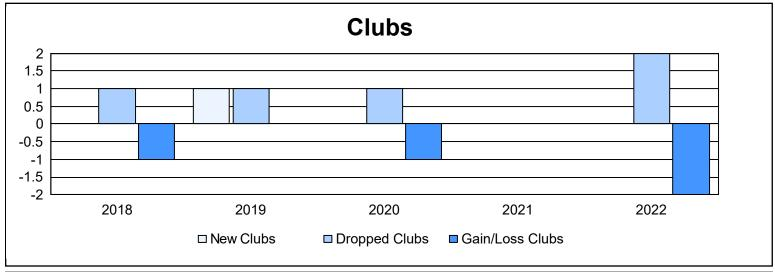
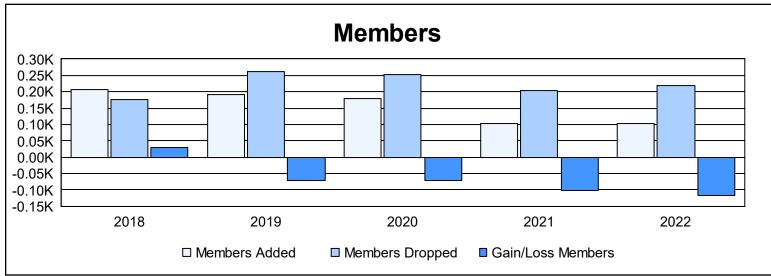
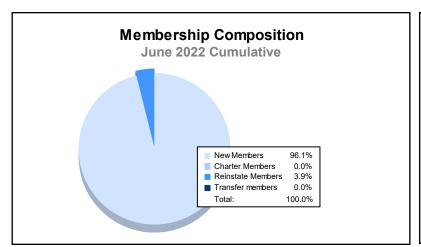
District 332 D As of June 2022 Cumulative

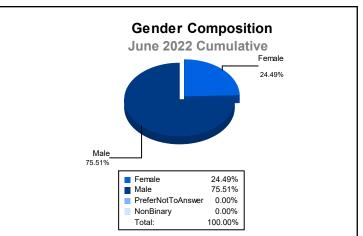
Year	New Clubs	Dropped Clubs	Gain/ Loss Clubs	New Members	Charter Members	Reinstate Members	Transfer Members	Total Member Added	Total Members Dropped	Gain/ Loss Members
2017-2018	0	1	-1	201	0	7	0	208	177	31
2018-2019	1	1	0	166	21	3	0	190	261	-71
2019-2020	0	1	-1	170	0	4	6	180	251	-71
2020-2021	0	0	0	94	1	3	5	103	204	-101
2021-2022	0	2	-2	98	0	4	0	102	219	-117
Average	0	1	-1	146	4	4	2	157	222	-66





MBR0065 Page 1 of 2 9/12/2022 2:35:07PM





MBR0065 Page 2 of 2 9/12/2022 2:35:07PM